# November 2020 Monthly Operations Report









### **Table of Contents**

1.0	Volumes and Lane Usage	3
2.0	Revenues	5
3.0	Operational Incidents, Issues, and Closures	5
4.0	Mean Time Between Failure (MTBF) and Mean Time to repair (MTTR)	6
5.0	Hybrid Utilization	7

#### TABLES

Table 1 – Monthly Traffic Summaries	4
Table 2 – Managed Lanes Closures to Date	
Table 3 – ETCS Issues per CA Schedule 6 Appendix 6-2	6
Table 4 - Status of Noncompliance Categories	7
Table 5 – Mean Time Between Failure & Mean Time To Repair	6
Table 6 – Hybrid Utilization	7

#### FIGURES

Figure 1 – Monthly Traffic Distribution	4
Figure 2 – Daily Traffic Counts	5



# INTRODUCTION

Pursuant to Schedule 6, Section 1.8.2(a) of the Concession Agreement, Plenary Roads Denver ("PRD") is required to submit a monthly report covering all essential statistics related to the Managed Lanes. The following data covers the month of November 2020. Operationally, November was a positive month. Several routine maintenance tasks were completed, there were minimal incidents to maintained elements, and traffic volumes were consistent with expectations.

#### **1.0 VOLUMES AND LANE USAGE**

Over the last several months as more commuters use the transponders for either ExpressToll<sup>™</sup> (AVI) or HOV travel, License Plate (LPT) transactions have consistently decreased as a percentage of total traffic volume. The total monthly gantry traffic volume for November 2020 in the I-25 Central and US 36 Managed Lanes was 109,183 and 375,014, respectively.

The table below provides the monthly summary for each Managed Lanes roadway, along with a detailed breakdown of weekday volumes. For reference, the AM Peak Period is considered to be weekdays from 6:45 am – 8:45 am. The PM Peak Period is considered to be, weekdays, from 4:15pm – 5:45pm. It should be noted, that the I-25 Managed Lane traffic reflects traffic counts from a single gantry and US 36 Managed Lane counts reflect fourteen gantries, seven gantries in each direction. Therefore, US 36 data will indicate far greater traffic counts that are not comparative to those of I-25.

Traffic Summary (US 36)								
	AVI	LPT	HOV	Non-Rev & Hybrid	Total	Hybrid		
Total Monthly Traffic	179,477	113,101	77,371	5,065	375,014	-		
Maximum Weekday Traffic	9,943	6,529	4,152	323	20,261	-		
Average Weekday Traffic	7,371	4,504	2,627	211	14,713	-		
Average Hourly AM Peak Traffic	616	321	189	18	1,144	N/A		
Average Hourly PM Peak Traffic	1,249	732	372	20	2,373	N/A		

The following charts depict the distribution of traffic by type (Figure 1) and the daily traffic counts (Figure 2) and for the month.



Traffic Summary (I-25C)								
	AVI	LPT	HOV	Non-Rev & Hybrid	Total	Hybrid		
Total Monthly Traffic	39,948	44,692	22,110	2,433	109,183	-		
Maximum Weekday Traffic	2,192	2,589	1,075	122	5,916	-		
Average Weekday Traffic	1,730	1,933	869	99	4,532	-		
Average Hourly AM Peak Traffic	213	250	117	8	580	N/A		
Average Hourly PM Peak Traffic	230	232	119	7	581	N/A		

Table 1 – Monthly Traffic Summaries

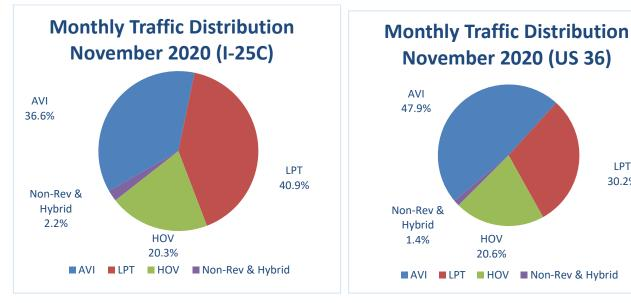
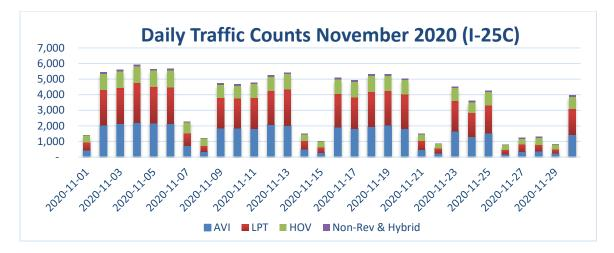


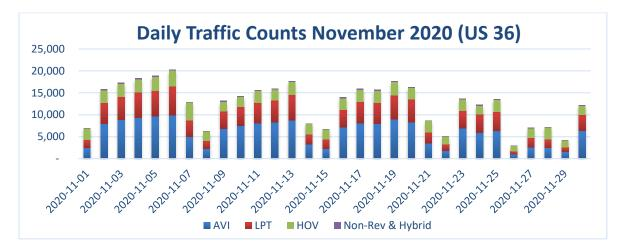
Figure 1 – Monthly Traffic Distribution



LPT

30.2%





#### 2.0 REVENUES

Figure 2 – Daily Traffic Counts

During the month of November 2020, PRD collected \$301,873 and \$249,515 from users of the I-25 Central and US36 Managed Lanes, respectively. For purposes of this report, revenues are recognized at the time of collection, which is typically sometime after they have been incurred for those customers who are billed based on their license plate. For example, if a single-occupant vehicle uses the lanes in October but pays in January, the associated revenue is attributed to January.

#### **3.0 OPERATIONAL INCIDENTS, ISSUES, AND CLOSURES**

The project had numerous routine debris removals, lighting incidents, guardrail incidents, sign incidents, and graffiti control during the month. The routine lighting, guardrail, roadway markings and sign incidents are all planned for repair within the allowable response period and several previously identified lighting incidents were repaired. All incidents were responded to and rectified within the allowable timeframes.

Date	Start	Stop	Duration
July 27, 2020	10:45	11:27	0:42
September 30, 2020	16:24	17:10	0:46
October 2, 2020	17:10	18:42	1:32
October 13, 2020	05:38	06:23	0:45
October 28, 2020	08:38	10:06	1:58
October 30, 2020	08:32	09:57	1:25
Total			6 hours 8 minutes



Remaining Closure Hours Available (Ref: CA 29.7)	0 hours 0 minutes
---	-------------------

#### Table 2 – Managed Lanes Closures to Date

The table below provides a listing of ETCS items recorded this month, consistent with Appendix 6-2 of Schedule 6.

Element ID	Cat	Element	Performance Item	PRD Notified	Contractual Cure Period	Cure Achieved
None						

Table 3 – ETCS Issues per CA Schedule 6 Appendix 6-2

The table below provides a status of all Noncompliance categories in accordance with paragraph 1.2 of Schedule 10.

Non- compliance Location	Nature	Cause	Cure Date	Uncured Non- compliance Point	Unexpired Non- compliance Point	365 Day Expiration Date	1095 Day Expiration Date
None							

 Table 4 – Status of Noncompliance Categories

### 4.0 MEAN TIME BETWEEN FAILURE (MTBF) AND MEAN TIME TO REPAIR (MTTR)

Mean Time Between Failure (MTBF) and Mean Time To Repair (MTTR) data is provided in the table below. Only Maintained Elements that were repaired during the reporting period and had a failure type breakdown are listed in the table. We consider a breakdown to be a failure when the element cannot be used for its intended purpose until repaired.

Maintained Element	Mean Time Between Failure (MTBF) (Hours)	Mean Time To Repair (MTTR) (Hours)
None	N/A	N/A

Table 5 – Mean Time Between Failure & Mean Time To Repair



#### 5.0 HYBRID UTILIZATION

0
0

Table 6 – Hybrid Utilization

Fuel-efficient "Hybrid" vehicles are permitted to access the Express Lanes free of charge, regardless of occupant numbers, provided that they have obtained a permit from CDOT, obtained a Hybrid transponder from E-470, and display an E-470 Hybrid decal on the vehicle's windshield.





# OPERATIONS AND MAINTENANCE MONTHLY REPORT NOVEMBER 2020

US 36 and I-25 Express Lanes Project



Prepared for:

Plenary Roads Denver, LLC 1700 Lincoln Street, Suite 3000 Denver, CO 80203

Attention: Mr. Christian Guevara, PE

Prepared By: Ferrovial Services 10525 West 120<sup>th</sup> Avenue Broomfield, CO 80021 United States of America

> Justin Doles, PE Project Manager





### OPERATIONS AND MAINTENANCE – MONTHLY REPORT NOVEMBER 2020 US 36 and I-25 Express Lanes Project

Revision	Date	Approved
Rev. 0	12/08/2020	Just De

This report titled *Operations and Maintenance Monthly Report, November 2020* has been prepared by Ferrovial Services for the exclusive use of Plenary Roads Denver, LLC (PRD). No other party is an intended beneficiary of this report or the information, opinions, and conclusions contained herein. Any use by any party other than PRD of any of the information, opinions, or conclusions is the sole responsibility of said party. The use of this report shall be at the sole risk of the user regardless of any fault or negligence of PRD or Ferrovial Services.

The information and analyses contained herein have been completed to a level of detail commensurate with the objectives of the assignment and in light of the information made available to Ferrovial Services at the time of preparation. This report and its supporting documentation have been reviewed and/or checked for conformance with industry-accepted norms. To the best of the information and belief of Ferrovial Services, the information presented in this report is accurate to within the limitations specified herein.

This report is Ferrovial Services pdf file: OM Monthly Report November2020.pdf. Any reproductions or modifications of this report are uncontrolled and may not be the most recent revision.







The O&M Monthly Report contains all relevant information for the month of November 2020. Ferrovial Services continues ongoing and preventive maintenance activities for the I-25 and US36 Managed Lanes Project.

#### Ferrovial Services Commitment to Safety

Ferrovial Services conducted weekly toolbox talk meetings during the month. The purpose of the toolbox talks is to cover important safety items that relate to the project such as near misses, "better ways" as to how safety is conducted for the Project, and discussion on safety procedures for maintenance activities. In addition to the toolbox talks, Ferrovial Services conducts a weekly progress meeting. This is a forum for feedback from staff on Operations, Incident Response, and Maintenance activities.

Toolbox Talks this month included:

- Equipment Inspections
- Impairment in the Workplace
- Returning After a Long Break
- MVI Equipment Damage
- UTV Safety

# A. Summary of the Planned Maintenance Activities for the Upcoming Month – December 2020

Ferrovial Services has identified the upcoming planned maintenance activities as described in Table 1.7.1.3 of The Maintenance Management Plan. These activities include preventative and routine maintenance in order to successfully operate and maintain the Project. A listing of the planned maintenance activities for the month of December 2020 is included below.







# FIG. A-1 Planned Maintenance Activities for December 2020

Performance Standard Identification	Work Activity- Description	Frequency															Dec	Dec-20															
Number (Table	Description		1	2	3	4	5	6	7	8	9	10	11	12	13	14	15	16	17	18	19	20	21	22	23	24	25	26	27	28	29	30	31
6.1)			Т	w	т	F	S	S	м	т	w	Т	F	s	S	М	Т	w	Т	F	S	s	м	Т	w	Т	F	S	S	М	Т	w	Т
ML-1	MAINTENANCE PATROL	Daily	x	x	х	х			x	x	x	x	х			х	х	x	x	х			x	x	x					x	x	x	x
ML-1	FLEXIBLE PAVEMENT OBSERVATION / REPAIR	F-52	x							х							х							x							х		
ML-1	RIGID PAVEMENT OBSERVATION / REPAIR	F-52	x							х							х							x							x		
ML-2	DRAINAGE (INLET) OBSERVE/ CLEAN / REPAIR	F-12				x																											
ML-2	DRAINAGE (PIPE/CULVERT) OBSERVE / CLEAN / RPR	F-12				х																											
ML-4	DELINEATORS & MARKERS OBSERVE / CLEAN / REPAIR	F-12														х																	
ML-5	GUARDRAIL, SAFETY BARRIER	F-12							х																								
ML-6	SIGN OBSERVATION / REPAIR	F-52	x						х							х							x										
ML-8	STREET LIGHTING OBSERVATION /REPAIR	F-52		x							x							x							x								
ML-8	ELECTRICAL SUPPLY INSPECTION / REPAIR	F-12										x																					
ML-8	ACCESS PANEL OBSERVATION / REPAIR	F-12										x																					
ML-10	HERBICIDE & WEED CONTROL MAINTENANCE	F-52				х							х							х										x			
ML-12	GRAFFITI OBSERVATION / REMOVAL	F-52	x						х							х							x							x			
ML-14	MECHANICAL ROAD SWEEPING	F-12														х	х	x	x														
ML-14	LITTER OBSERVATION / REMOVAL	Daily	х	x	х	х			x	x	x	x	х			х	х	x	x	х			x	x	x					x	x	x	x
ML-15	NODE BUILDING 2 MAINTENANCE	F-1											х																				
ML-15	SAND STORAGE DOME MAINTENANCE	F-1											х																				
ML-15	LIQUID STORAGE FACILITY MAINTENANCE	F-1											х																				
	REVERSIBLE LANE OPERATIONS	Daily	x	х	x	x			х	x	х	x	х			х	х	х	x	х			x	x	x					x	x	x	x

X – Indicates the day the task is planned.

Frequency of Activity:

Daily – Daily Activity

F-4 – Quarterly Activity

F-52 – Weekly Activity

F-2 – Semi-Annual Activity

F-12 – Monthly Activity

F-1 – Annual Activity

4





# B. Summary of Performed and Completed Maintenance Activities

Fig. B-1 Performed and Complete Maintenance Activities for November 2020

X Indicates the day of the month that the task was completed.

Performance Standard Identification	Work Activity- Description	Frequency														I	Nov-	20														
Number (Table	Description		1	2	3	4	5	6	7	8	9	10	11	12	13	14	15	16	17	18	19	20	21	22	23	24		26	27	28	29	30
6.1)			S	м	Т	w	Т	F	S	S	м	Т	w	Т	F	S	S	м	Т	w	Т	F	S	S	Μ	Т	W	Т	F	S	S	м
ML-1	MAINTENANCE PATROL	Daily		x	x	x	x	x			x	x	x	x	x			x	x	x	x	x			x	x	x					x
	FLEXIBLE PAVEMENT OBSERVATION / REPAIR	F-52			x							x							X							x						
ML-1	RIGID PAVEMENT OBSERVATION / REPAIR	F-52			x							x							x							x						
IVIL-2	DRAINAGE (INLET) OBSERVE/ CLEAN / REPAIR	F-12						x																								
IVIL=2	DRAINAGE (PIPE/CULVERT) OBSERVE / CLEAN / RPR	F-12						x																								
ML-4	DELINEATORS & MARKERS OBSERVE / CLEAN / REPAIR	F-12		x														x														
IVIL-5	GUARDRAIL, SAFETY BARRIER											x	x							x	x											
IVIL-6	SIGN OBSERVATION / REPAIR	F-52		x							x							x							x							x
ML-8	STREET LIGHTING OBSERVATION /REPAIR	F-52				x							x								x						x					
ML-8	ELECTRICAL SUPPLY INSPECTION / REPAIR	F-12												x																		
ML-8	ACCESS PANEL OBSERVATION / REPAIR	F-12											x																			
ML-10	HERBICIDE & WEED CONTROL MAINTENANCE	F-52						x							X							x										
IVIL-12	GRAFFITI OBSERVATION / REMOVAL	F-52		x							x							x							x							x
	MECHANICAL ROAD SWEEPING	F-12																		x	x											
ML-14	LITTER OBSERVATION / REMOVAL	Daily		x	x	x	x	x			x	x	x	x	X			x	x	x	x	x			x	x	x					x
ML-15	NODE BUILDING 2 MAINTENANCE	F-1										x																				
	SAND STORAGE DOME MAINTENANCE	F-1										x																				
ML-15	LIQUID STORAGE FACILITY MAINTENANCE	F-1										x																				
	REVERSIBLE LANE OPERATIONS	Daily		x	x	x	x	x			x	x	x	x	X			x	X	x	x	x			x	x	x					x





### Fig. B-2 Work Accomplished This Month

P	
103.00 Inspection and Patrol (HR)	21
152.00 Flex Patch /Minor Repairs (SY)	5
163.00 Unpaved Shldr Rebuild (FT)	1452
206.00 Ditch Maint (LF)	112
218.00 Litter Removal (CY)	19
218.98 Graffiti Removal (SF)	955
220.00 Sweeping Machine (MI)	55
256.00 Veg Control Pesticd (ACR)	3
302.00 Sign Single Post Maint (EA)	11
303.00 Sign Multi Post Maint (EA)	1
304.00 Delineator Maint (EA)	168
314.00 Reversible Lane Operations (HR)	308
329.00 Courtesy Assist (HR)	415
364.00 Deck Exp Maint (LF)	7

#### C. Summary of Planned Maintenance that was Not Completed for the Month

Ferrovial Services completed all scheduled maintenance activities for the period of November. Frequencies and/or actual date of the month of some activities may have been adjusted based on actual conditions.

#### D. Summary of the Maintenance Activities and Results Performed for the Month Beyond Planned Maintenance

A summary of unplanned maintenance activities provided below:

Snow and Ice Control:

Precipitation Event Start		Equipme Deploye		Precipitation End	Event	Service Leve Achieved in	-	Service Leve Achieved i	-
11/24/2020	03:25	11/24/2020	02:55	11/24/2020	21:40	11/24/2020	09:15	11/24/2020	09:15

Courtesy Patrol: None

Hazardous Materials Incidents: None







# E. Operating Contractor's Incident Response Logs Related to Maintenance Activities

This section provides a summary of Ferrovial Services performance related to the Performance and Measurement Criteria listed in Appendix 6-1.1 of the Operating Contract.

Element Category	Description	Location	Notified	Response to Defects								
Calegory				Categ	Category 2							
				Hazard Mitigation	Permanent Remedy	Permanent Repair						
GP5.1	GUARDRAIL (Impact Damage)	MP 54.7 WB	6/24/2020 13:39:00	N/A	N/A	Reqd: 6 Months Respd: 11/10/2020 00:30 Actual: 4.61 Months						
GP5.1	GUARDRAIL (Impact Damage)	MP 43.3 EB	7/21/2020 07:46:00	N/A	N/A	Reqd: 6 Months Respd: 11/11/2020 16:00 Actual: 3.77 Months						
GP5.2	ATTENUATOR (Impact Damaged)	MP 43.2 WB	7/21/2020 07:46:00	N/A	N/A	Reqd: 6 Months Respd: 11/10/2020 12:30 Actual: 3.73 Months						
GP5.1	GUARDRAIL (Impact Damage)	MP 44.5 EB	10/2/2020 06:00:00	N/A	N/A	Reqd: 6 Months Respd: 11/11/2020 12:30 Actual: 1.34 Months						
GP5.1	GUARDRAIL (Impact Damage)	MP 45.9 WB	10/24/2020 22:25:00	N/A	N/A	Reqd: 6 Months Respd: Actual: In Progress						
GP6.1	SIGN (Straightened Sign)	MP43.3 WB	10/30/2020 06:51:00	N/A	N/A	Reqd: 6 Months Respd: 10/31/2020 00:45 Actual: 0.02 Months						
GP6.1	SIGN (Impact Damage)	MP 55.0 EB	10/30/2020 12:29:00	N/A	N⁄A	Reqd: 6 Months Respd: 11/23/2020 14:20 Actual: 0.80 Months						
GP6.1	SIGN (Impact Damage)	MP 37.8 EB	10/30/2020 06:49:00	N/A	N/A	Reqd: 6 Months Respd: 10/31/2020 14:10 Actual: 0.04 Months						
GP6.1	SIGN (Straightened Sign)	MP 39 EB	10/30/2020 06:51:00	N/A	N/A	Reqd: 6 Months Respd: 10/31/2020 04:30 Actual: 0.03 Months						
GP1.1	DEBRIS (Removed Carcass From Lanes)	MP 45.0 EB	11/2/2020 14:11:00	Reqd: 1 Hours Respd: 11/2/2020 14:30 Actual: 0.31 Hours	N/A	N/A						
GP1.1	DEBRIS (Removed Ladder From Lanes)	MP 57.3 WB	11/2/2020 14:49:00	Reqd: 1 Hours Respd: 11/2/2020 15:06 Actual: 0.28 Hours	N/A	N/A						
GP12.1	GRAFFITI	MP 38.95 EB	11/2/2020 13:16:00	N/A	Reqd: 10 Days Respd: 11/2/2020 19:00 Actual: 0.23 Days	N/A						
GP1.1	DEBRIS (Removed Lawn Mower From Lanes)	MP 48 EB	11/2/2020 11:05:00	Reqd: 1 Hours Respd: 11/2/2020 11:35 Actual: 0.50 Hours	N/A	N/A						
GP1.1	DEBRIS (Removed Barrel From Lanes)	MP 48.0 EB	11/2/2020 13:23:00	Reqd: 1 Hours Respd: 11/2/2020 13:45 Actual: 0.36 Hours	N/A	N/A						
GP6.1	SIGN (Impact Damage)	MP 38.0 WB	11/3/2020 22:55:00	N/A	N⁄A	Reqd: 6 Months Respd: 11/4/2020 00:07 Actual: 0.00 Months						
GP12.1	GRAFFITI	MP 43.9 EB	11/5/2020 20:30:00	N/A	Reqd: 10 Days Respd: 11/5/2020 21:30 Actual: 0.04 Days	N/A						
GP12.1	GRAFFITI	MP 36.6 WB	11/9/2020 14:30:00	N/A	Reqd: 10 Days Respd: 11/11/2020 17:56 Actual: 2.14 Days	N/A						
GP12.1	GRAFFITI	MP 56.3 WB	11/9/2020 14:30:00	N/A	Reqd: 10 Days Respd: 11/11/2020 00:02 Actual: 1.39 Days	N/A						

The table below provides a listing of items recorded this month:



Element Category	Description	Location	Notified	Response to Defects							
cale gely				Categ	Category 2						
				Hazard Mitigation	Permanent Remedy	Permanent Repair					
GP1.1	DEBRIS (Removed Ladder from Lanes)	MP 43.3 WB	11/10/2020 15:39:00	Reqd: 1 Hours Respd: 11/10/2020 16:10 Actual: 0.51 Hours	N/A	N/A					
GP1.1	DEBRIS (Removed Ice Chunk from Lanes)	MP 46.5 W B	11/10/2020 15:21:00	Reqd: 1 Hours Respd: 11/10/2020 16:10 Actual: 0.81 Hours	N/A	N/A					
GP1.1	DEBRIS (Removed Pallet From Lanes)	MP 48.0 WB	11/10/2020 09:18:00	Reqd: 1 Hours Respd: 11/10/2020 09:24 Actual: 0.10 Hours	N/A	N/A					
GP13.1	INCIDENT RESP (Tractor Trailer Accident)	MP 51.6 WB	11/15/2020 03:15:00	Reqd: 1 Hours Respd: 11/15/2020 03:44 Actual: 0.48 Hours	N/A	N/A					
GP1.1	DEBRIS (Removed Wood From Lanes)	MP 39.1 EB	11/16/2020 22:31:00	Reqd: 1 Hours Respd: 11/16/2020 22:36 Actual: 0.08 Hours	N/A	N/A					
GP8.2	LIGHTING (Damaged Pull Box)	MP 57.0 EB	11/16/2020 12:36:00	N/A	N⁄A	Reqd: 6 Months Respd: 11/16/2020 13:40 Actual: 0.00 Months					
GP3.2	POTHOLE	MP 37.4 EB	11/18/2020 09:00:00	N/A	N/A	Reqd: 6 Months Respd: 11/18/2020 09:30 Actual: 0.00 Months					
GP1.1	DEBRIS (Removed Debris From Lanes)	MP 55.0 EB	11/19/2020 22:38:00	Reqd: 1 Hours Respd: 11/19/2020 23:10 Actual: 0.53 Hours	N/A	N/A					
GP12.1	GRAFFITI	MP 55 EB	11/19/2020 14:20:00	N/A	Reqd: 10 Days Respd: 11/27/2020 15:30 Actual: 8.04 Days	N/A					
GP12.1	GRAFFITI	MP 39.1 WB	11/19/2020 14:20:00	N/A	Reqd: 10 Days Respd: 11/20/2020 01:30 Actual: 0.46 Days	N/A					
GP12.1	GRAFFITI	MP 37.6 WB	11/19/2020 14:20:00	N/A	Reqd: 10 Days Respd: 11/20/2020 01:45 Actual: 0.47 Days	N/A					
GP1.2	POTHOLE	MP 47.55 WB	11/19/2020 14:20:00	N/A	N/A	Reqd: 6 Months Respd: 12/3/2020 21:30 Actual: 0.47 Months					
GP12.1	GRAFFITI	MP 57.1 WB	11/19/2020 02:20:00	N/A	Reqd: 10 Days Respd: 11/27/2020 15:00 Actual: 8.52 Days	N/A					
GP12.1	GRAFFITI	MP 54.4 EB	11/20/2020 15:00:00	N/A	Reqd: 10 Days Respd: 11/20/2020 15:30 Actual: 0.02 Days	N/A					
GP6.1	SIGN (Impact Damage)	MP 55.0 EB	11/23/2020 23:00:00	N⁄A	N/A	Reqd: 6 Months Respd: 11/30/2020 14:30 Actual: 0.22 Months					
GP1.2	POTHOLE	MP 39.6 EB	11/23/2020 16:47:00	N⁄A	N/A	Reqd: 6 Months Respd: 11/23/2020 20:44 Actual: 0.00 Months					

All items were completed within the required response time. Items that are *In Progress* are still within the allowed response time.

#### F. Detailed Results of All Inspections, Assessments, and Testing Activities

During this reporting period there were no special inspections, assessments, or testing results outside normal operating condition.

#### G. Monthly Toll System Performance Reports

Toll system operated within proposed parameters per Ferrovial Services observations.

#### H. Preventative Maintenance Plan and Progress

Preventative Maintenance work is contingent on Initial Works Package implementation.





# I, J. Mean Time between Failure (MTBF), Mean Time To Repair (MTTR)

No Maintained Elements experienced a failure type breakdown this month. Ferrovial Services considers a breakdown to be a failure when the element cannot be used for its intended purpose until repaired.